

Thursday, July 27, 2017

FX Themes/Strategy/Trading Ideas - Ouch

- With the Fed choosing not to rock the markets in its FOMC statement, the markets took UST yields (5y sector outperformed) and the USD lower across the board with the antipodeans also outperforming across the board.
- As expected, the Fed stated that it "expects to begin implementing its balance sheet normalization program relatively soon (bold are author's own)...". This was largely in line with prior market expectations (but evidently insufficiently hawkish to incite any positive reaction in UST yields or the USD), with markets still angling for an announcement/commencement at the September FOMC. Meanwhile, the Fed stated that "Job gains have been solid,...", as opposed to "job gains have moderated but have been solid,..." at the June FOMC indicating continued official confidence in the job market.
- On inflation however, the statement was a little more ambiguous and open to interpretation with the Fed stating that headline and core inflation "have declined", a subtle change from "declined recently" in the June statement.
 Given the reaction in interest rates and FX overnight, market participants may have interpreted this alteration in language as a lack of conviction that inflation measures would correct higher with any sense of urgency in the near term.
- Structurally, we think this calls into question the expected sequencing
 of Fed events (and whether interest rate normalization remains a
 necessary but sufficient condition for balance sheet tapering) in the
 last three FOMC meetings this year and it is this ambiguity that may
 continue to weigh on the greenback.
- As hazarded yesterday, the failure to surprise significantly on the hawkish front by the FOMC may continue to engender broad dollar vulnerability going ahead. With the DXY now sub-93.50, downside pit stops include 93.00 before the 200-week MA of 92.26 and 92.00.

Asian FX

- If the macro/equity/commodity space is continues to draw strength from a
 perception of a placid Fed, we'd also expect sustained interest towards carry
 and the search for yield, with EM and Asian FX expected to ride higher
 although we note that Asian central banks remain on hand to temper
 excessive appreciation.
- Against the current DXY backdrop, cues from renminbi space, and a grind

Treasury Research & Strategy

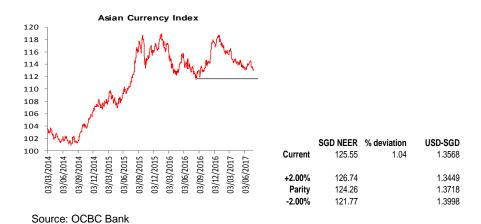
Emmanuel Ng +65 6530 4073

ngcyemmanuel@ocbc.com

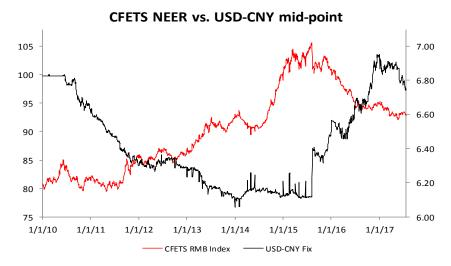


lower in the FXSI (FX Sentiment Index), expect the ACI (Asian Currency Index) to continue to sink, with the August 2016 low of 111.55 now within sight.

- Meanwhile, net portfolio inflows across Asia continue to indicate a lack of support for the KRW, TWD, while net flows are increasingly supportive of the INR and IDR. Elsewhere, we find little directional cues can be had from the MYR, PHP and THB from this perspective.
- SGD NEER: This morning, the SGD NEER is firmer on the day at around +1.17% above its perceived parity (1.3718) with the basket clocking a high near +1.40% overnight. NEER-implied USD-SGD thresholds are of course lower on the day post-FOMC with +1.00% estimated at 1.3582 and +1.50% at 1.3516. Intra-day, USD-SGD trajectory may be more a function of technical supports (i.e. 1.3550) and less a function of the relative position of the NEER, although we'd expect some effort to mean revert back towards +1.00%.



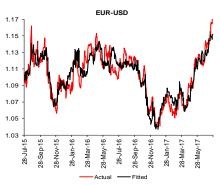
 CFETS RMB Index: This morning, the USD-CNY mid-point dropped (slightly more than expected but within historical parameters) to 6.7307 from 6.7529 on Wednesday, with the CFETS RMB Index slipping to 92.64 from 92.77.



Source: OCBC Bank, Bloomberg

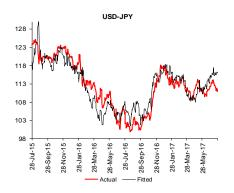


G7



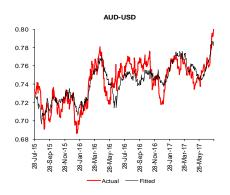
• **EUR-USD** Short term implied valuations are firmer in the wake of the FOMC with 1.1750 an immediate ceiling and the crucial 200-week MA residing at 1.1798. Overshooting behavior may persist in the near term despite the pair still trading north of its implied confidence intervals.

Source: OCBC Bank



• USD-JPY In addition to potential negative overhang from static surrounding Senate proceedings on Obamacare, the current dollar environment may continue to keep the USD-JPY submerged below 111.00 in the near term with short term implied valuations wobbling lower slightly. Preference to sell into rallies for now and on a multi-session basis, any ability to persist below the 200-week MA (111.25) would threaten the 55-week MA (109.62).

Source: OCBC Bank



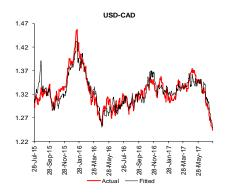
• AUD-USD Post-FOMC and further boosted by an uplift in investor sentiment, the AUD-USD erased intra-day negativity from 2Q CPI readings and somewhat cautious remarks from the RBA's Lowe and tracked firming short term implied valuations higher. Technically, the 0.8000 zone has been sacrosanct since May 2015 and the crucial 200-week MA (0.8012) provides a crucial junction going ahead. Stay constructive on dips.

Source: OCBC Bank



• **GBP-USD** Short term implied valuations for the GBP-USD have drafted higher in sync with the other majors after the FOMC with the pair slicing cleanly above 1.3100. Overall, expect support to emerge on near term dips although the pound is still seen lagging its peers and 1.3200 (before 1.3430) may provide some cause for pause.

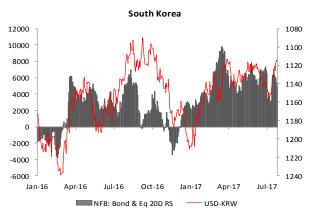




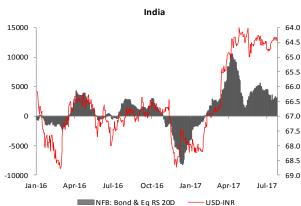
• USD-CAD Firmer crude and a battered dollar pulled the USD-CAD below 1.2450 on Wednesday and the 1.2400 floor remains under threat. Short term implied valuations continue to sink and in contrast to some of its peers, the pair is not perceived to be excessively depressed relative to its implied confidence intervals just yet. Beyond the short term, note that the pair is also approaching the crucial 200-week MA (1.2377) junction.

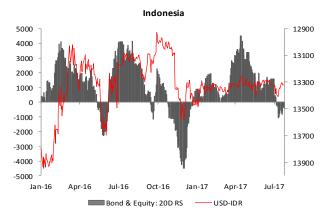
Source: OCBC Bank

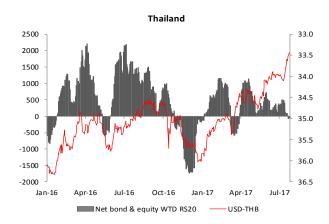
USD-Asia VS. Net Capital Flows

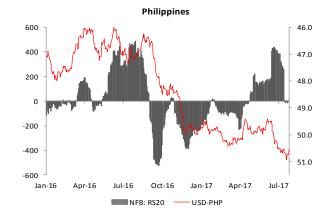




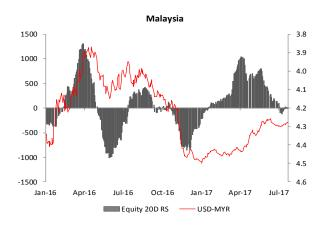




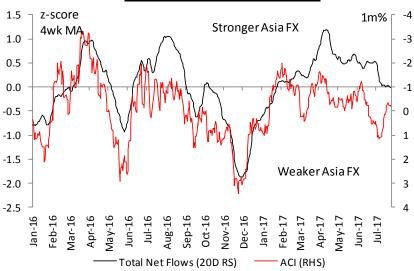




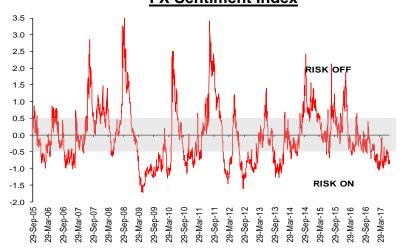




ACI VS. Net Capital Flows



FX Sentiment Index





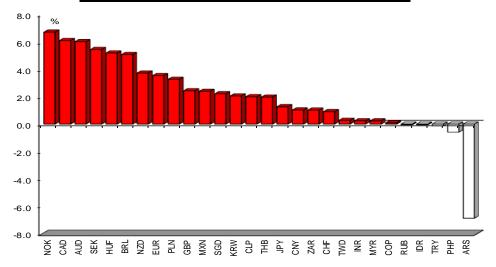
				1	M Co	orrela	tion	Matr	<u>ix</u>			
Security	DXY	USGG10	CNY	SPX	MSELCA	CRY	JPY	CL1	VIX	ITRXEX	CNH	EUR
DXY	1	0.377	0.911	-0.878	-0.922	-0.806	0.834	-0.768	0.746	0.662	0.944	-0.989
SGD	0.973	0.352	0.95	-0.92	-0.941	-0.845	0.823	-0.823	0.801	0.696	0.98	-0.943
THB	0.947	0.459	0.907	-0.89	-0.911	-0.741	0.886	-0.737	0.768	0.791	0.919	-0.913
CNH	0.944	0.359	0.973	-0.907	-0.933	-0.874	0.797	-0.822	0.791	0.679	1	-0.901
MYR	0.925	0.566	0.931	-0.853	-0.885	-0.677	0.857	-0.694	0.772	0.743	0.921	-0.879
CAD	0.919	0.146	0.891	-0.923	-0.904	-0.846	0.643	-0.759	0.813	0.521	0.933	-0.887
CNY	0.911	0.372	1	-0.889	-0.912	-0.835	0.77	-0.769	0.766	0.703	0.973	-0.853
KRW	0.899	0.572	0.906	-0.905	-0.938	-0.681	0.876	-0.707	0.85	0.845	0.903	-0.848
CHF	0.856	0.637	0.73	-0.63	-0.706	-0.534	0.907	-0.519	0.497	0.694	0.741	-0.853
CCN12M	0.847	0.211	0.922	-0.903	-0.92	-0.845	0.611	-0.747	0.776	0.615	0.909	-0.799
JPY	0.834	0.758	0.77	-0.708	-0.769	-0.516	1	-0.62	0.637	0.872	0.797	-0.8
IDR	0.793	0.867	0.916	-0.891	-0.882	-0.776	0.892	-0.644	0.832	0.926	0.908	-0.692
INR	0.778	0.469	0.799	-0.818	-0.836	-0.51	0.655	-0.399	0.838	0.633	0.791	-0.716
TWD	0.447	0.66	0.599	-0.516	-0.6	-0.288	0.73	-0.498	0.563	0.793	0.552	-0.369
USGG10	0.377	1	0.372	-0.348	-0.414	-0.011	0.758	-0.094	0.41	0.785	0.359	-0.343
PHP	-0.543	-0.035	-0.6	0.566	0.547	0.695	-0.266	0.409	-0.365	-0.257	-0.601	0.514
GBP	-0.752	-0.202	-0.782	0.629	0.67	0.723	-0.7	0.782	-0.493	-0.502	-0.839	0.704
NZD	-0.922	-0.411	-0.806	0.825	0.823	0.736	-0.868	0.799	-0.7	-0.727	-0.869	0.915
AUD	-0.953	-0.417	-0.964	0.946	0.961	0.871	-0.82	0.827	-0.827	-0.758	-0.975	0.918
EUR	-0.989	-0.343	-0.853	0.826	0.879	0.784	-0.8	0.758	-0.679	-0.609	-0.901	1

Source: Bloomberg

<u>Immedia</u>	ite technic	cal suppo	ort and re	<u>sistance</u>	<u>levels</u>
_	S2	S1	Current	R1	R2
EUR-USD	1.1332	1.1700	1.1738	1.1748	1.1754
GBP-USD	1.2893	1.3100	1.3122	1.3127	1.3141
AUD-USD	0.7626	0.8000	0.8036	0.8043	0.8092
NZD-USD	0.7500	0.7514	0.7536	0.7541	0.7600
USD-CAD	1.2400	1.2414	1.2442	1.2500	1.3105
USD-JPY	110.58	110.62	110.94	111.00	111.62
USD-SGD	1.3532	1.3556	1.3565	1.3600	1.3788
EUR-SGD	1.5622	1.5900	1.5923	1.5936	1.5941
JPY-SGD	1.2112	1.2200	1.2227	1.2264	1.2300
GBP-SGD	1.7750	1.7770	1.7800	1.7949	1.7989
AUD-SGD	1.0587	1.0900	1.0901	1.0927	1.0965
Gold	1234.39	1251.07	1262.90	1266.57	1274.70
Silver	16.60	16.64	16.65	16.70	16.84
Crude	46.81	48.60	48.63	48.68	48.70


Source: OCBC Bank

FX performance: 1-month change agst USD



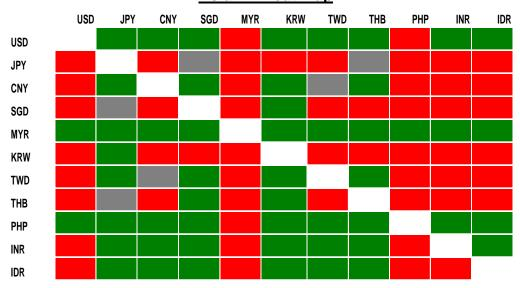
Source: Bloomberg





Source: OCBC Bank

Asia FX Heat Map





FX Trade Ideas

	Inception		B/S	Currency	Spot	Target S	top/Trailing Stop	Rationale			
	TACTICAL										
1	23-May-17		s	USD-CAD	1.3494	1.2400	1.2720	USD skepticism, sanguine risk appetite, supported crude			
2	04-Jul-17		В	EUR-USD	1.1346	1.1755	1.1445	Draghi's change of stance in lat June may further fuel the EUR			
3	13-Jul-17		В	AUD-USD	0.7708	0.8015	0.7780	Vulnerable USD, improving risk appetite, supportive China data			
4	18-Jul-17		s	USD-SGD	1.3671	1.3535	1.3740	Vulnerable USD, implicit inflow for SGD			
	STRUCTURA	NL									
5	09-May-17		В	GBP-USD	1.2927	1.3500	1.2535	USD skepticism, UK snap elections, positoning overhang, hawkish			
6	05-Jun-17 2M USD-SGD Put Spot ref: 1.3796; Strikes 1.3639; Exp: 03/08/17; Cost: 0.0.24%							Increasingly endemic USD weakness, +ve risk appetite			
7	12-Jul-17 Bullish 2M 1X1.5 EUR-USD Call Spread Spot ref: 1.1455; Strikes: 1.1492, 1.1724; Exp: 12/09/17; Cost: 0.46%							ECB transitioning to neutral, Fed wavering			
8	12-Jul-17			Bearish 2M 1 Spot ref: 1.26 Exp: 15/09/17	64; Strikes: 1	.2653, 1.24	Hawkish BOC being increasingly priced in				
9	20-Jul-17			Bullish 2M 13 Spot ref: 0.79 Exp: 21/09/17	915; Strikes: 0	.7909, 0.8 ⁻	More positive than expected RBA minutes, supportive data, weak USD				
	RECENTLY O	CLOSED TRAD	E IDEAS	3							
	Inception	Close	B/S	Currency	Spot		Close	Rationale	P/L (%		
1	12-Jun-17	28-Jun-17	s	GBP-USD	1.2760		1.2915	UK politicy cuncertainty/limbo	-1.1		
2	16-May-17	29-Jun-17	s	AUD-USD	0.7407		0.7670	Global reflation plays to continue to wobble?	-3.4		
3	08-Jun-17	04-Jul-17	В	AUD-USD	0.7550		0.7620	Supportive Aussie GDP and China trade numbers, steady risk appetite	+0.9		
4	17-Jul-17	20-Jul-17	В	GBP-USD	1.3077		1.2935	BOE rhetoric and vulnerable USD	-1.1		
5	28-Jun-17	21-Jul-17	В	USD-JPY	112.31	114.80	111.05	Yield differential argument supportive of the USD-JPY	-1.0		
	* realized *	of notional						Jan-Jun 2017 Return 2016 Return			



This publication is solely for information purposes only and may not be published, circulated, reproduced or distributed in whole or in part to any other person without our prior written consent. This publication should not be construed as an offer or solicitation for the subscription, purchase or sale of the securities/instruments mentioned herein. Any forecast on the economy, stock market, bond market and economic trends of the markets provided is not necessarily indicative of the future or likely performance of the securities/instruments. Whilst the information contained herein has been compiled from sources believed to be reliable and we have taken all reasonable care to ensure that the information contained in this publication is not untrue or misleading at the time of publication, we cannot guarantee and we make no representation as to its accuracy or completeness, and you should not act on it without first independently verifying its contents. The securities/instruments mentioned in this publication may not be suitable for investment by all investors. Any opinion or estimate contained in this report is subject to change without notice. We have not given any consideration to and we have not made any investigation of the investment objectives, financial situation or particular needs of the recipient or any class of persons, and accordingly, no warranty whatsoever is given and no liability whatsoever is accepted for any loss arising whether directly or indirectly as a result of the recipient or any class of persons acting on such information or opinion or estimate. This publication may cover a wide range of topics and is not intended to be a comprehensive study or to provide any recommendation or advice on personal investing or financial planning. Accordingly, they should not be relied on or treated as a substitute for specific advice concerning individual situations. Please seek advice from a financial adviser regarding the suitability of any investment product taking into account your specific investment objectives, financial situation or particular needs before you make a commitment to purchase the investment product. OCBC and/or its related and affiliated corporations may at any time make markets in the securities/instruments mentioned in this publication and together with their respective directors and officers, may have or take positions in the securities/instruments mentioned in this publication and may be engaged in purchasing or selling the same for themselves or their clients, and may also perform or seek to perform broking and other investment or securities-related services for the corporations whose securities are mentioned in this publication as well as other parties generally.

Co.Reg.no.:193200032W